







HOMOGENIZER

Device for fuel sludge treatment

The Homogenizer is a dynamic milling machine to be used in the fuel system on board ships. It is designed to improve your fuel quality which will lead to a better combustion and less maintenance. Furthermore it can reduce sludge in case of fuel incompatibility. Increase and it increases the amount of burnable fuel in case of bad fuel quality. The Homogenizer has a high saving potential and is suitable for all type of vessels with 2 and 4-stroke main engine in dual fuel operation (HFO/MDO/new type of fuel oil acc. sulphur cap), e. g. tankers, LNG, container, bulkers, cruise vessels.







Control Cabinet

Features:

- Continuous homogenizing by shearing of asphaltene clusters
- >> Pure mechanical & no chemical treatment
- Continuous generation of water in fuel emulsion
- Fuel treatment in fuel circulating system reduce sludge of fuel incompatibility

Benefits:


- » Reduces sludge through waste oil treatment
- Avoid fuel incompability in circulating system
- Fuel treatment, conditioning and harmonizing
- » Maximizes the amount of burnable fuel
- Increases fuel quality for optimized combustion
- >>> Less wear and tear on engine components


FUNCTION

The homogenizer is a dynamic milling machine and it mainly consists of a specially constructed stator / rotor-milling gear to improve the fuel quality as well as to allow sludge treatment on board of sea-going vessels.

- >> Pure mechanical homogenizing
- >>> Free adjustable clearance between rotor and stator
- >>> Low maintenance

The Homogenizer operates on the principles of mechanical shearing and ultrasonic forces. It utilizes a special conical shaped milling gear, to generate high hydrodynamic power consisting of shearing, friction and acceleration forces with pressure waves of high frequency. The high molecular asphaltenes are reduced in their size to below 5 µm and homogenized into the heavy fuel oil.







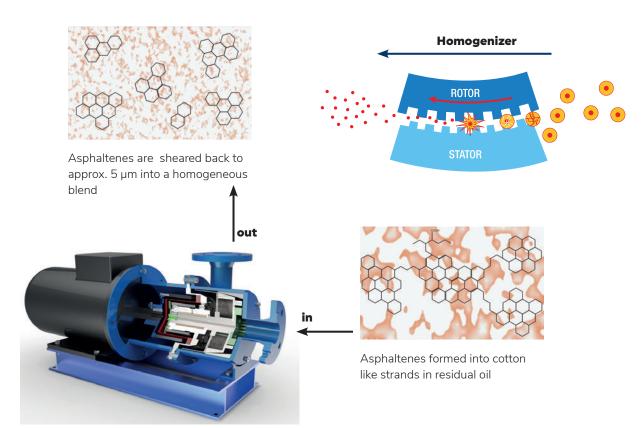
PERFORMANCE

Effect

- Dynamic rotor-stator milling machine
- Chemical-free approach for treating residual fuels

Rotor-stator arrangement

- >> Conical shaped layout concentrically mounted
- >>> Slightly decreasing clearance between rotor and stator



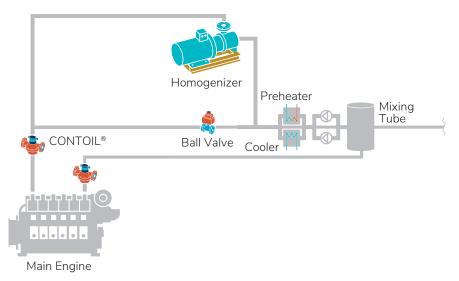
SYSTEM OVERVIEW

Application Homogenizer in Fuel Circulation System

- >> Preventing of fuel incompability after blending / mixing
- >> Improved combustion
- **>** Reduces sludge and emission

Saving effects:

- Prevents sludge forming and clogging filters; fuel costs saving up to 2 3 %
- >> Extended life time filters and injection parts; operating and spare part costs saving up to 3 %

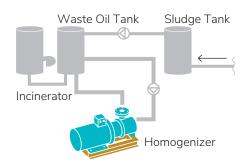


Application Homogenizer in Sludge Treatment Unit (STU)

- >> Pure mechanical and no chemical treatment
- >>>> Reduces sludge discharging
- » Increases amount of utilizable fuel in waist oil system

Saving Effencts:

- Prevents sludge forming and clogging filters; fuel costs saving up to 2 - 3 %
- >> No chemical treatments

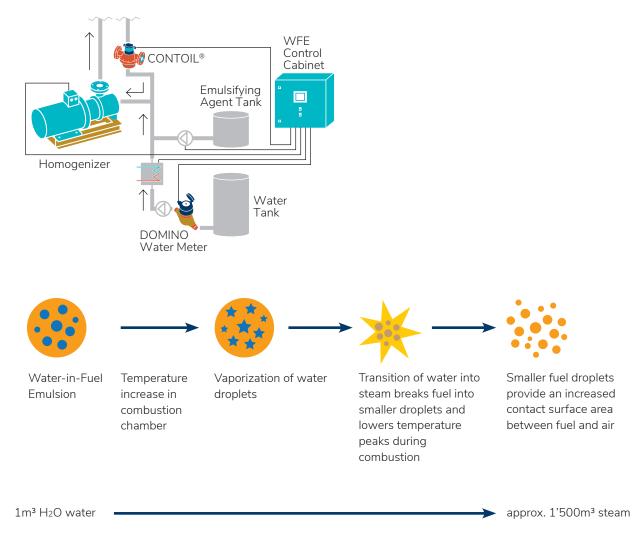


Application Homogenizer in Water in Fuel Emulsion Unit (WFE)

- >>> Creates long term stable water in fuel emulsion
- Lowers combustion temperature
- $\boldsymbol{>}$ Improves spray pattern and vaporization
- Reduces emission

Saving effects:

> Uniform and fine spray pattern at injection; fuel saving up to 2- 3 %



CERTIFICATE

				DNV·GL
TYF	PE AP	PROVAL CE	RTIFICATE	Certificate No: TAP00001FV Revision No: 2
This is	s to certify	:		
That th	e Fuel Oil Ho	mogeniser		
with typ	e designation((c)		
	, HG130, HG1			
		•		
	-			
Aqua	ametro C)il & Marine AG		
Aqua	-			
Aqua Therw	metro C vil, BL, Swi	tzerland		
Aqua Therw	to comply wit	tzerland	.6 Pining systems	
Aqua Therw is found DNV GL	to comply wit	tzerland h ssification – Ships Pt.4 Ch	.6 Piping systems .9 Control and monitoring	systems
Aqua Therw is found DNV GL	to comply wit	tzerland h ssification – Ships Pt.4 Ch		systems
Therw is found DNV GL DNV GL	to comply wit	tzerland h ssification – Ships Pt.4 Ch		systems
Aqua Therw is found DNV GL DNV GL Applic Produc	to comply with rules for cla rules for cla rules for cla cation : t(s) approve	tzerland ^h Issification – Ships Pt.4 Ch Issification – Ships Pt.4 Ch		
Aqua Therw is found DNV GL DNV GL Applic Produc by DNV Type:	to comply wit rules for cla rules for cla rules for cla cation : t(s) approved GL. Max. flow:	tzerland h issification – Ships Pt.4 Ch issification – Ships Pt.4 Ch d by this certificate is/are Max. fluid temperature:	.9 Control and monitoring accepted for installation o Max. operating pressure:	
Aqua Therw is found DNV GL DNV GL Applic Produc by DNV Type: HG100	to comply with rules for cla rules for cla rules for cla rules for cla cation : t(s) approved GL. Max. flow: 3 m ³ /h	tzerland h ssification – Ships Pt.4 Ch ssification – Ships Pt.4 Ch d by this certificate is/are Max. fluid temperature: 150 °C	.9 Control and monitoring accepted for installation o Max. operating pressure: 15 bar	
Aqua Therw is found DNV GL DNV GL Produc by DNV Type: HG100 HG130	to comply wit rules for cla rules for cla rules for cla cation : t(s) approved GL. Max. flow:	tzerland h ssification – Ships Pt.4 Ch ssification – Ships Pt.4 Ch d by this certificate is/are Max. fluid temperature: 150 °C	.9 Control and monitoring accepted for installation o Max. operating pressure:	





info@aquametro-oil-marine.com www.aquametro-oil-marine.com Aquametro Oil & Marine AG

CH-4106 Therwil, Switzerland Phone +41 61 725 44 00 Aquametro Oil & Marine GmbH DE-18119 Rostock, Germany Phone +49 381 382 530 00 VD 7-600 e 02.2020 The english version shall prevail. Subject to change without notice. All intellectual property rights are exclusively with Aquametro Oil & Marine AG, Switzerland